2005L/DL Profile TOUGHLOK

Single Lock

Double Lock

ToughLok 200 Single Lock and 200 Double Lock is a 2" mechanically seamed structural metal roof system that makes it an ideal choice for low to steep slope applications. ToughLok 200SL/DL is a versatile, performance-engineered solution that can handle heavy-duty commercial and industrial projects and provides very high wind uplift resistance and structural integrity. The panels are secured with concealed clips and the ribs are locked together reducing panel stress from changes in temperature, maintaining a uniform appearance. Applications: ➤ Commercial ➤ Institutional ➤ Structural




200SL/DL Profile

TOUGHLOK

Available Widths:

16" or 18"



(Panel rib illustrations show 175SN profile)

Available Colors:

> Galvalume® - 22ga, 24ga, and 26ga



Finishes:

Available in a variety of coatings and colors by Sherwin-Williams. See the Mansea Metal color chart for standard colors and paint specifications.

SHERWIN-WILLIAMS. Coil Coatings


Production Options:


Factory made to exact lengths. Panel Ribs: striations, beads (single or double lock).

Installation:

Can be installed over open frame steel purlins, steel decking, steel decking with Polyiso or plywood decking.









Minimum Roof Pitch:

1/2:12



Kentucky

925 Rolling Hills Lane Winchester, KY 40391 Phone: (859) 744-4475 Fax: (859) 744-4324

Illinois

1181 State Route 121 Mt. Zion, IL 62549 Phone: (217) 864-5835 Fax: (217) 864-2297

Ohio

4799 Salem Ave. Dayton, OH 45416 Phone: (859) 744-4475 Fax: (859) 744-4324